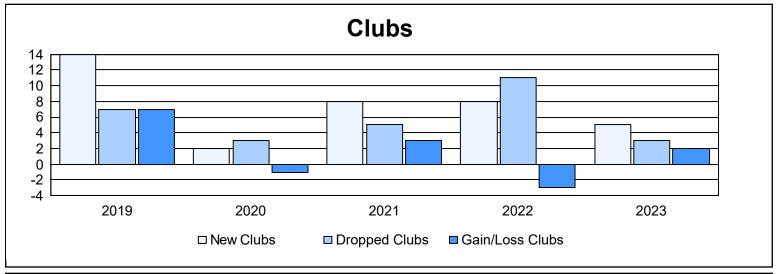
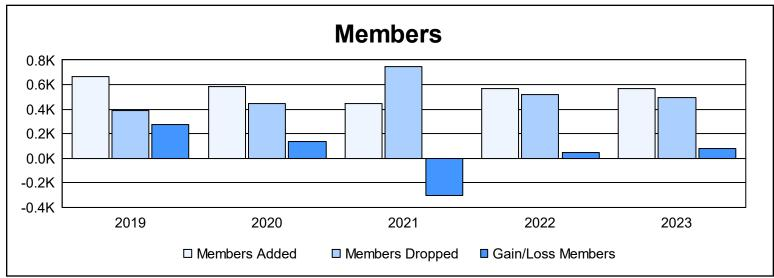
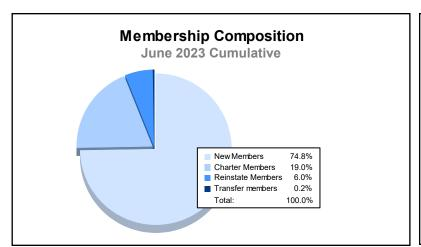
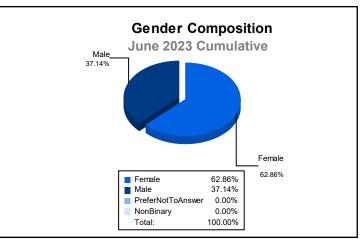
District 416 As of June 2023 Cumulative

Year	New Clubs	Dropped Clubs	Gain/ Loss Clubs	New Members	Charter Members	Reinstate Members	Transfer Members	Total Member Added	Total Members Dropped	Gain/ Loss Members
2018-2019	14	7	7	214	435	11	4	664	392	272
2019-2020	2	3	-1	406	138	34	2	580	442	138
2020-2021	8	5	3	245	191	3	4	443	749	-306
2021-2022	8	11	-3	353	185	30	1	569	521	48
2022-2023	5	3	2	425	108	34	1	568	491	77
Average	7	6	2	329	211	22	2	565	519	46









MBR0065 Page 2 of 2 9/8/2023 4:12:41PM